

DATE: April 27, 2018

- **SUBJECT:** Interim Approval for Optional Use of Pedestrian-Actuated Rectangular Rapid-Flashing Beacons (RRFB) at Uncontrolled Marked Crosswalks
- TO: District Executives Assistant District Executives - Maintenance
- **FROM:** Richard N. Roman, P.E., Director Bureau of Maintenance and Operations

for Michael Martin /s/

This Strike-off Letter (SOL) is time and resource neutral and rescinds SOL 494-18-04, dated February 15, 2018. In addition, this SOL provides interim approval for optional use of Pedestrian-Actuated Rectangular Rapid-Flashing Beacons at Uncontrolled Marked Crosswalks.

FHWA terminated Interim Approval 11 (IA-11) using the RRFB on December 21, 2017, due to the concept being a patented technology and federal regulations prohibit the use of patented traffic control device products within the Manual on Uniform Traffic Control Devices (MUTCD).

Although IA-11 remains terminated, FHWA has issued new Interim Approval (IA-21) for RRFBs to be used as a pedestrian-actuated enhancement to supplement standard pedestrian crossing or school crossing signs at uncontrolled marked crosswalks. As a result, PennDOT immediately requested statewide approval of the RRFB under the new Interim Approval which was approved by FHWA on April 11, 2018, through approval IA-21.21 – Rectangualar Rapid Flashing Beacons at Crosswalks – PA DOT (Statewide).

As identified within IA-21.21, consideration and installation of new RRFBs shall follow the approval process of obtaining prior approval from the appropriate District Traffic Engineer or designee. To be in conformance with IA-21 the requestor must agree to the following:

- Comply with the Technical Conditions detailed in the attached IA-21 Memorandum
- Maintain a list of all locations where RRFBs are installed
- Comply with all the conditions as listed in Paragraph 18 of Section 1A.10 of the MUTCD

Should you have any questions, please contact Daniel Farley, Chief, Traffic Operations Deployment and Maintenance Section, at (717) 783-0333.

Attachment

494-18-07 April 27, 2018 Page 2

4940/DPF/hmq

CC:	Alicia Nolan, Division Administrator, FHWA Pennsylvania Division Office Assistant District Executives – Design Assistant District Executives – Construction Louis Belmonte, P.E., ADE - Services, District 6 Maintenance Service Executives District Traffic Engineers District Traffic Signal Personnel Leo Bagley, Executive Deputy Secretary, Secretary's Office Natasha Fackler, Policy Director, Secretary's Office Eric Nelson, Director, Legislative Affairs James Ritzman, P.E., Deputy Secretary, Planning Administration Anthony McCloskey, P.E., Acting Deputy Secretary, Local/Area Transportation Admin. Steven Roth, Senior Counsel, Office of Chief Counsel Richard Roman, P.E., Director, BOMO Glenn Rowe, P.E., Chief, Highway Safety and Traffic Operations Division, BOMO Gavin Gray, P.E., Chief, Safety Management Section Jason Hershock, Manager, Risk Management Unit, BOMO Daniel Farley, Chief, Traffic Operations Deployment and Maintenance Section, BOMO Benjamin Flanagan, Manager, Deployment and Asset Management Unit, BOMO Matthew Depaoli, Traffic Signal Manager, BOMO PennDOT Local Techinical Assistance Program (LTAP) Municipal Advisory Committee (MAC) members American Council of Engineering Companies of Pennsylvania (ACEC-PA) Associated Pennslvania Consructors Pedestrian and Pedalcycle Advisory Committee (PPAC)
	Associated Pennslvania Consructors Pedestrian and Pedalcycle Advisory Committee (PPAC)
	Roy Gothie, Bike and Pedestrian Coordinator, Multimodal Transportation



Memorandum

Correction issued 3/21/2018

- Subject: <u>INFORMATION</u>: MUTCD Interim Approval for Optional Use of Pedestrian-Actuated Rectangular Rapid-Flashing Beacons at Uncontrolled Marked Crosswalks (IA-21)
 - From: Martin C. Knopp Jour Charles Associate Administrator for Operations

Date:

MAR 2 0 2018

In Reply Refer To: HOTO-1

To: Federal Lands Highway Division Directors Division Administrators

Purpose: The purpose of this memorandum is to issue an Interim Approval for the optional use of Rectangular Rapid-Flashing Beacons (RRFB) as pedestrianactuated conspicuity enhancements for pedestrian and school crossing warning signs under certain limited conditions. Interim Approval allows interim use, pending official rulemaking, of a new traffic control device, a revision to the application or manner of use of an existing traffic control device, or a provision not specifically described in the *Manual on Uniform Traffic Control Devices for Streets and Highways* (MUTCD). State and local agencies must request and receive permission to use this new Interim Approval, designated IA-21, from the Federal Highway Administration (FHWA) in accordance with the provisions of Section 1A.10 of the MUTCD before they can use the RRFB, even if prior approval had been given for Interim Approval 11 (IA-11), now terminated. The issuance of this new Interim Approval does not reinstate IA-11 either in whole or in part.

Background: The Florida Department of Transportation has requested that the FHWA issue an Interim Approval to allow the use of RRFBs as pedestrian-actuated conspicuity enhancements to supplement standard pedestrian and school crossing warning signs at uncontrolled marked crosswalks. The RRFB does not meet the current standards for flashing warning beacons as contained in the 2009 edition of the MUTCD, Chapter 4L, which requires a warning beacon to be circular in shape and either 8 or 12 inches in diameter, to flash at a rate of approximately once per second, and to be located no less than 12 inches outside the nearest edge of the warning sign it supplements. The RRFB uses rectangular-shaped high-intensity light-emitting-diode (LED)-based indications, flashes rapidly in a combination wig-wag and simultaneous flash pattern, and may be mounted immediately adjacent to the crossing sign.

Research on the RRFB: The City of St. Petersburg, Florida, experimented with the RRFB at 18 pedestrian crosswalks across uncontrolled approaches and submitted its final report in 2008. In addition to "before" data, the city collected "after" data at intervals for one year at all 18 sites and for two years at the first two implemented sites. For the first two sites, the city collected data for overhead and ground-mounted pedestrian crossing signs supplemented with standard circular yellow flashing warning beacons, for comparison purposes, before the RRFBs were installed. The data showed higher motorist yielding rates at crosswalks where the RRFBs had been installed in comparison to lower rates for standard warning beacons. The higher yielding rates were found. The St. Petersburg data also showed that drivers exhibit yielding behavior much farther in advance of crosswalks with RRFBs than with standard circular yellow flashing warning beacons.

In addition to the St. Petersburg locations, experimentation with RRFBs was also conducted at other uncontrolled marked crosswalks in Florida and other States. Data from locations other than St. Petersburg was limited, but did show results similar to those found in St. Petersburg.

The Texas Transportation Institute (TTI) conducted a Federally funded research project¹ that developed and tested a new flash pattern for the RRFB that was shown to be at least as effective as the flash pattern that was initially tested in St. Petersburg, Florida, and that showed that mounting the RRFB unit above the sign was at least as effective as mounting the RRFB unit below the sign. In this project, the results were generally favorable, however there was a wide range of yielding rates, with some as low as 19 percent. This broad range indicates that there might be certain factors or characteristics of locations at which the RRFB might not be effective.

A separate project² conducted by TTI examined data from multiple projects to determine various factors that influenced driver yielding rates at RRFB locations. In this project, the researchers found that intersection configuration, presence of a median refuge, crossing distance, approach to the crossing, and one-way vs. two-way traffic significantly affected the rate of driver yielding. Additional factors including posted speed limit, mounting of the beacons (overhead or roadside), and the type of crossing and sign—Pedestrian (W11-2) or School (S1-1) sign compared with the Trail Crossing (W11-15) sign—were also significant.

3/21/2018

¹ Fitzpatrick, K., R. Avelar, M. Pratt, M. Brewer, J. Robertson, T. Lindheimer, and J. Miles. *Evaluation of Pedestrian Hybrid Beacons and Rapid Flashing Beacons*. Report No. FHWA-HRT-16-040, pp. 88-106. Texas Transportation Institute, College Station, Texas. July 2016. <u>https://www.fhwa.dot.gov/publications/research/safety/16040/index.cfm</u>

² Fitzpatrick, K., M. Brewer, R. Avelar, and T. Lindheimer. Will You Stop for Me? Roadway Design and Traffic Control Device Influences on Drivers Yielding to Pedestrians in a Crosswalk with a Rectangular Rapid-Flashing Beacon. Report No. TTI-CTS-0010. Texas A&M Transportation Institute, College Station, Texas. June 2016. <u>https://www.fhwa.dot.gov/publications/research/safety/16040/index.efm</u>

https://static.tti.tamu.edu/tti.tamu.edu/documents/TTI-CTS-0010.pdf

<u>FHWA Evaluation of Results</u>: The Office of Transportation Operations reviewed the available data in 2008 and considered the RRFB to be highly successful for the applications tested (uncontrolled marked crosswalks). The RRFB offers significant potential safety and cost benefits because it achieves high rates of compliance at a low relative cost in comparison to other more restrictive devices that provide comparable results, such as full midblock signalization or pedestrian hybrid beacons.

The FHWA granted interim approval status to the RRFB on July 16, 2008, and designated that action as Interim Approval 11 (IA-11).

The FHWA was later informed that the concept of the RRFB had been patented by a private company. Because patented traffic control devices are not allowed to be included in the MUTCD, are not allowed to be given interim approval status, and are not allowed to be a part of an official experiment, the FHWA terminated Interim Approval 11 on December 21, 2017.

The FHWA has confirmed that the patents on the RRFB device that was the subject of Interim Approval 11 have been expressly abandoned and the concept of the RRFB is now in the public domain. Because of this action, the RRFB is once again eligible for interim approval status and the FHWA is issuing this new Interim Approval for the RRFB.

Interim Approval 11 (IA-11) remains terminated. Agencies that previously had been approved to use RRFBs under IA-11 are <u>not</u> covered by this new Interim Approval to install new RRFBs. If agencies that had approval under IA-11 wish to continue to install new RRFBs, then they must submit a new request to the FHWA and agree to comply with the terms and conditions of IA-21.

This Interim Approval does not create a new mandate compelling installation of RRFBs, but will allow agencies to install this traffic control device, pending official MUTCD rulemaking, to provide a degree of enhanced pedestrian safety at uncontrolled marked crosswalks.

<u>Conditions of Interim Approval</u>: The FHWA will grant Interim Approval for the optional use of the RRFB as a pedestrian-actuated conspicuity enhancement to supplement standard pedestrian crossing or school crossing signs at uncontrolled marked crosswalks to any jurisdiction that submits a written request to the Office of Transportation Operations. A State may request Interim Approval for all jurisdictions in that State. Jurisdictions using RRFBs under this Interim Approval must agree to the following:

- Comply with the Technical Conditions detailed in this memorandum;
- Maintain an inventory list of all locations at which the RRFB is installed; and
- Comply with all the conditions as listed in Paragraph 18 of Section 1A.10 of the MUTCD.

In addition, any agency that receives this approval must acknowledge agreement with the following:

- That an agency will furnish its list of locations where implemented if requested by FHWA;
- That FHWA has the right to rescind this Interim Approval at any time; and
- That issuance of this Interim Approval does not guarantee that the provisions, either in whole or part, will be adopted into the MUTCD.

1. General Conditions:

- a. Each RRFB unit shall consist of two rapidly flashed rectangular-shaped yellow indications with an LED-array-based light source, and shall be designed, located, and operated in accordance with the detailed requirements specified below.
- b. The use of RRFBs is optional. However, if an agency opts to use an RRFB under this Interim Approval, the following design and operational requirements shall apply, and shall take precedence over any conflicting provisions of the MUTCD for the approach on which RRFBs are used:

2. Allowable Uses:

- An RRFB shall only be installed to function as a pedestrian-actuated conspicuity enhancement.
- b. An RRFB shall only be used to supplement a post-mounted W11-2 (Pedestrian), S1-1 (School), or W11-15 (Trail) crossing warning sign with a diagonal downward arrow (W16-7P) plaque, or an overhead-mounted W11-2, S1-1, or W11-15 crossing warning sign, located at or immediately adjacent to an uncontrolled marked crosswalk.
- c. Except for crosswalks across the approach to or egress from a roundabout, an RRFB shall not be used for crosswalks across approaches controlled by YIELD signs, STOP signs, traffic control signals, or pedestrian hybrid beacons.
- d. In the event sight distance approaching the crosswalk at which RRFBs are used is less than deemed necessary by the engineer, an additional RRFB may be installed on that approach in advance of the crosswalk, as a pedestrian-actuated conspicuity enhancement to supplement a W11-2 (Pedestrian), S1-1 (School), or W11-15 (Trail) crossing warning sign with an AHEAD (W16-9P) or distance (W16-2P or W16-2aP) plaque. If an additional RRFB is installed on the approach in advance of the crosswalk, it shall be supplemental to and not a replacement for the RRFBs at the crosswalk itself.

3. Sign/Beacon Assembly Locations:

a. For any approach on which RRFBs are used to supplement post-mounted signs,

at least two W11-2, S1-1, or W11-15 crossing warning signs (each with an RRFB unit and a W16-7P plaque) shall be installed at the crosswalk, one on the right-hand side of the roadway and one on the left-hand side of the roadway. On a divided highway, the left-hand side assembly should be installed on the median, if practical, rather than on the far left-hand side of the highway.

- b. An RRFB unit shall not be installed independent of the crossing warning signs for the approach that the RRFB faces. If the RRFB unit is supplementing a postmounted sign, the RRFB unit shall be installed on the same support as the associated W11-2, S1-1, or W11-15 crossing warning sign and plaque. If the RRFB unit is supplementing an overhead-mounted sign, the RRFB unit shall be mounted directly below the bottom of the sign.
- 4. Beacon Dimensions and Placement in the Sign Assembly:
 - a. Each RRFB shall consist of two rectangular-shaped yellow indications, each with an LED-array-based light source. The size of each RRFB indication shall be at least 5 inches wide by at least 2 inches high.
 - b. The two RRFB indications for each RRFB unit shall be aligned horizontally, with the longer dimension horizontal and with a minimum space between the two indications of at least 7 inches, measured from the nearest edge of one indication to the nearest edge of the other indication.
 - c. The outside edges of the RRFB indications, including any housings, shall not project beyond the outside edges of the W11-2, S1-1, or W11-15 sign that it supplements.
 - d. As a specific exception to Paragraph 5 of Section 4L.01 of the 2009 MUTCD, the RRFB unit associated with a post-mounted sign and plaque may be located between and immediately adjacent to the bottom of the crossing warning sign and the top of the supplemental downward diagonal arrow plaque (or, in the case of a supplemental advance sign, the AHEAD or distance plaque) or within 12 inches above the crossing warning sign, rather than the recommended minimum of 12 inches above or below the sign assembly. (See the example photo that is shown below.)

5. Beacon Flashing Requirements:

- a. When actuated, the two yellow indications in each RRFB unit shall flash in a rapidly flashing sequence.
- b. As a specific exception to the requirements for the flash rate of beacons provided in Paragraph 3 of Section 4L.01, RRFBs shall use a much faster flash rate and shall provide 75 flashing sequences per minute. Except as provided in Condition 5f below, during each 800-millisecond flashing sequence, the left and right RRFB indications shall operate using the following sequence:

	The RRFB indication on the left-hand side shall be illuminated for approximately 50 milliseconds.
	Both RRFB indications shall be dark for approximately 50 milliseconds.
	The RRFB indication on the right-hand side shall be illuminated for approximately 50 milliseconds.
	Both RRFB indications shall be dark for approximately 50 milliseconds.
	The RRFB indication on the left-hand side shall be illuminated for approximately 50 milliseconds.
	Both RRFB indications shall be dark for approximately 50 milliseconds.
	The RRFB indication on the right-hand side shall be illuminated for approximately 50 milliseconds.
	Both RRFB indications shall be dark for approximately 50 milliseconds.
	Both RRFB indications shall be illuminated for approximately 50 milliseconds.
	Both RRFB indications shall be dark for approximately 50 milliseconds.
3/21/2018	Both RRFB indications The RRFB indication on the right-hand side shall be illuminated for
	approximately 50 milliseconds.
	Both RRFB indications shall be dark for approximately 250 milliseconds.
с.	The flash rate of each individual RRFB indication, as applied over the full flashing sequence, shall not be between 5 and 30 flashes per second to avoid frequencies that might cause seizures.
d.	The light intensity of the yellow indications during daytime conditions shall meet the minimum specifications for Class 1 yellow peak luminous intensity in the Society of Automotive Engineers (SAE) Standard J595 (Directional Flashing Optical Warning Devices for Authorized Emergency, Maintenance, and Service Vehicles) dated January 2005.
e.	To minimize excessive glare during nighttime conditions, an automatic signal dimming device should be used to reduce the brilliance of the RRFB indications

f. Existing RRFB units that use the flashing sequence that was specified in the Interim Approval 11 memorandum and a subsequent interpretation (the RRFB indication on the left-hand side emits two slow pulses of light after which the RRFB indication on the right-hand side emits four rapid pulses of light followed by one long pulse of light) should be reprogrammed to the flash pattern specified above in Condition 5b as part of a systematic upgrading process, such as when the units are serviced or when the existing signs are replaced.

during nighttime conditions.

1.1

6. Beacon Operation:

- a. The RRFB shall be normally dark, shall initiate operation only upon pedestrian actuation, and shall cease operation at a predetermined time after the pedestrian actuation or, with passive detection, after the pedestrian clears the crosswalk.
- b. All RRFB units associated with a given crosswalk (including those with an advance crossing sign, if used) shall, when actuated, simultaneously commence operation of their rapid-flashing indications and shall cease operation simultaneously.
- c. If pedestrian pushbutton detectors (rather than passive detection) are used to actuate the RRFB indications, a PUSH BUTTON TO TURN ON WARNING LIGHTS (R10-25) sign shall be installed explaining the purpose and use of the pedestrian pushbutton detector.
- d. The duration of a predetermined period of operation of the RRFBs following each actuation should be based on the procedures provided in Section 4E.06 of the 2009 MUTCD for the timing of pedestrian clearance times for pedestrian signals.
- e. The predetermined flash period shall be immediately initiated each and every time that a pedestrian is detected either through passive detection or as a result of a pedestrian pressing a pushbutton detector, including when pedestrians are detected while the RRFBs are already flashing and when pedestrians are detected immediately after the RRFBs have ceased flashing.
- f. A small pilot light may be installed integral to the RRFB or pedestrian pushbutton detector to give confirmation that the RRFB is in operation.

7. Accessible Pedestrian Features:

- a. If a speech pushbutton information message is used in conjunction with an RRFB, a locator tone shall be provided.
- b. If a speech pushbutton information message is used in conjunction with an RRFB, the audible information device shall not use vibrotactile indications or percussive indications.
- c. If a speech pushbutton information message is used in conjunction with an RRFB, the message should say, "Yellow lights are flashing." The message should be spoken twice.

Any questions concerning this Interim Approval should be directed to Mr. Duane Thomas at <u>duane.thomas@dot.gov</u>.




Figure 1. Example of an RRFB dark (left) and illuminated during the flash period (center and right) mounted with W11-2 sign and W16-7P plaque at an uncontrolled marked crosswalk.




Figure 2. View of pilot light to pedestrian at shared-use path crossing with median refuge. Enlargement of pilot light at right.




Figure 3. Example of pedestrian pushbutton and R10-25 sign with pilot light for pedestrian actuation.

cc:

Associate Administrators Chief Counsel Chief Financial Officer Directors of Field Services Director of Technical Services



U.S. Department of Transportation

Federal Highway Administration 1200 New Jersey Avenue, SE Pennsylvania, D.C. 20590

APR 11 2018

In Reply Refer to: HOTO-1

Glenn C. Rowe, P.E. Division Chief Highway Safety and Traffic Operations Division Bureau of Maintenance and Operations Pennsylvania DOT 400 North Street, 6th Floor Harrisburg, PA 17120

Dear Mr. Rowe:

Thank you for your letter of March 23 requesting approval to use Pedestrian-Actuated Rectangular Rapid-Flashing Beacons (RRFBs) on a blanket basis at uncontrolled marked crosswalk locations statewide in Pennsylvania. Your request is made under the provisions of Section 1A.10 of the 2009 edition of the *Manual on Uniform Traffic Control Devices for Streets and Highways* and the Federal Highway Administration's Interim Approval memorandum IA-21) dated March 20, 2018 for the optional use of RRFBs.

Your request is approved. This approval is granted on a blanket basis for all locations in Pennsylvania at which the Pennsylvania Department of Transportation or local highway agencies install RRFBs under the technical conditions contained in IA-21.

Please develop and periodically update a list of all locations where RRFBs are installed in Pennsylvania. Local jurisdictions that install RRFBs under this Interim Approval should inform your office of such installations so you can maintain a comprehensive list of locations.

For recordkeeping purposes, we have assigned your request the following number and title: "IA-21.21 –Rectangular Rapid-Flashing Beacons at Crosswalks – PA DOT (Statewide)." Please refer to this number and title in any future correspondence.

Thank you for your interest in improving pedestrian safety. If we can be of further assistance on this matter, please contact Mr. Duane Thomas at <u>duane.thomas@dot.gov</u>.

Sincerely your Mark R. Kehrli

Director, Office of Transportation Operations

05/2 (11:08)



March 23, 2018

Mr. Mark Kehrli, Director Office of Transportation Operations Federal Highway Administration 1200 New Jersey Avenue - SE Washington, DC 20590

Dear Mr. Kehrli:

We are requesting statewide approval to allow the Pennsylvania Department of Transportation and its local authorities to obtain Interim Approval IA-21 for the Optional Use of Pedestrian-Actuated Rectangular Rapid-Flashing Beacons at Uncontrolled Marked Crosswalks. This request is the same as the previously approved IA-11.19 (Interim Approval for Optional Use of Rectangular Rapid Flashing Beacons) which was rescinded on December 21, 2017.

We hereby agree to do the following:

- 1. Comply with the technical conditions identified within IA-21 memorandum.
- 2. The Department will maintain a list of locations where all the RRFB are installed in Pennsylvania.
- 3. Comply with all the conditions listed in Paragraph 18 of Section 1A.10 of the MUTCD.
- 4. We understand that FHWA has the right to rescind the interim approval at any time and the issuance of this interim approval does not guarantee that the provisions either in whole or part will be adopted into the MUTCD.

Should you have any questions, please contact Daniel Farley, Chief, Traffic Operations Deployment and Maintenance Section, at 717.783.0333

Sincerely,

M C Rover

Glenn C. Rowe, P.E, Division Chief Highway Safety and Traffic Operations Division